



AFRICAN JOURNAL OF SCIENCE, TECHNOLOGY AND SOCIAL SCIENCES

Journal website: https://journals.must.ac.ke



A Publication of Meru University of Science and Technology

# Bioconversion of faecal and kitchen waste using black soldier fly larvae (*Hermetia illucens*): Mass Balance process

Jemimah Sibonje<sup>1\*</sup>, Joy Riungu<sup>1</sup> and Kirimi James<sup>2</sup>

<sup>1</sup>Meru University of Science and Technology, Meru, Kenya <sup>2</sup> Department of Fisheries, Meru County

### Article info

### **KEYWORDS**

BSFL (Hermetia illucens) Closed loop sanitation Mass balance Organic matter Sanitation value chain Black Soldier Fiy Novel technologies to convert faecal waste into valuable nutrients provide a winwin situation in enhancing the closed sanitation loop, and providing safe sanitation. In this study, laboratory-scale experiments were set to examine the applicability of the Black Soldier Fly in bioconversion of organic matter (faecal matter (FM) and kitchen waste (KW) while producing larvae biomass rich in protein and fat compounds. To determine the mass balance process, each of the feed substrates (500g) in triplicate and 3 grams of 6-day-old larvae (844 larvae) were introduced. The larval developmental time to 50% pupation, survival rate (SR), waste reduction rates (WR), prepupal yield, bioconversion rate (BCR), feed conversion rate (FCR), and efficiency of digested feed (ECD) were monitored in triplicate at

ABSTRACT

the end of the experiments for mass balance process. Mass balance determination (triplicate) yielded average prepupal yield of 70.43±0.02g and 56.77±0.01g, with protein content per unit ranging from 32.23% to 41.26% and 20.06% to 37.13% on faecal and kitchen waste respectively. The ECD of 17.63±0.01% and 12.05±0.00%, waste reduction of 79.91% and 92.24% from faecal waste and kitchen waste respectively were obtained. From the findings, both substrates were palatable as BSFL feeds. The study findings show the potential of using BSF larvae technology to valorise faecal and kitchen waste and produce larval biomass rich in proteins and fats.

### Introduction

The amount of organic waste is exponentially increasing with regard to the improved standards of living and population growth putting immense pressure on the existing sanitation infrastructures and the environment making faecal sludge management a challenge (Capone *et al.*, 2020). <u>Engineers</u> has focused on conventional sewer systems, which due to their high capital, maintenance and operational cost and their reliance on vast amounts of water have proved to be less practical in developing countries (Matheka *et al.*, 2021). Onsite sanitation has thus been the predominant form of excreta management serving about 2.7 million people globally (Harada *et al.*, 2016). However, the high dependence on onsite technologies along with minimal technological development for faecal waste

\*Corresponding author: Jemimah Sibonje Email: jemimahsibonje96@gmail.com

AFRICAN JOURNAL OF SCIENCE, TECHNOLOGY AND SOCIAL SCIENCES ISSN :2958-0560 https://journals.must.ac.ke © 2023 The Authors. Published by Meru University of Science and Technology This is article is published on an open access license as under the CC BY SA 4.0 license

https://doi.org/10.58506/ajstss.v2i2.163

management has caused a sanitation crisis (Riungu, 2021). As a result, 50% of the faecal generated in developing countries is disposed haphazardly into the environment causing eutrophication, global warming contamination, and surcharge drainage systems (Seleman et al., 2019). In addressing the faecal waste menace in developing countries, greater attention should be placed on innovating sustainable technological options that couple the safe management of waste and promotes a closed-loop economy.

Resource-oriented approaches have been embraced including black soldier fly, cocomposting and vermicomposting. BSF treatment has been used in the conversion of several types of organic waste such as faecal waste (Nyakeri et al., 2019), restaurant waste (Pérez-Pacheco et al., 2022) and fruits and vegetables (Hopkins et al., 2021). The larvae convert organic waste into highvalue products which can serve as an excellent source of protein in animal feed and their saprophagous feeding activity reduces the waste dry mass (residue) significantly (Lalender et al., 2013). The BSF can develop into larvae or prepupae containing up to 33% fat and 36% to 48% protein (St-Hilaire et al., 2007). Furthermore, literature has reported waste reduction rates ranging from 43%-73% on human faeces (Siddiqui et al., 2022) and bioconversion rates ranging from 11%-31.8% making BSF a promising alternative in organic waste management (Gold et al., 2020; Lalander et al., 2013).

The mass balance process converts waste into larval biomass and leaves behind a residue that can be used as a soil conditioner. The approach divides the total feed consumed by larvae into the undigested material mass (residue), the mass of the diet feed used for homeostasis and the larval biomass harvested (Manurung *et al.*, 2018). For instance, feeding of 200mg/larva/day using 1110.4mg DM resulted in 30.8 mg (2.77%) larval biomass increase with protein content of 25.7%, leaving 1002.08mg (90.24%) of the residue and 77.52mg (6.98%) of metabolism biomass in 20 days (Supriyatna *et al.*, 2018). Yang and Liu

(2014) study recorded 9.58-9.64% larval biomass and 74.45-83.71% residue using 3250 eggs of Chrysomya megacephala in the treatment of 1 kilogram of pig manure. The mass balance process designs the system for biomass production and helps predict diet digestibility (Kinasih et al., 2018). However, the fate of nutritional spectra is poorly understood. There is also a maximum amount of feed that larvae digest within a certain developmental time before they pupate (Manurung et al., 2016). It is therefore important to understand the flow of energy during the treatment process to determine how suitable is the BSF treatment technology.

# **Materials and Methods**

The study was carried out at Meru University of Science and Technology Sanitation Research Institute.

### Black Soldier Fly

The black soldier fly larvae were obtained from the Meru University of Science and Technology Sanitation Research Institute (MUST-SRI) breeding unit. The study utilized 6-day-old larvae to reduce mortality and ease handling during the early stages of the experiment.

### Faecal Waste Substrate Collection

The fresh human faecal was obtained from a container-based sanitation facility installed in MUST-SRI. A 20-litre container was used in the facility for faecal collection with about 10g wheat bran added after every toilet use to reduce odour and keep it appealing for the next user. The faecal matter was collected 2 days interval where used containers were swapped with clean ones. The collected faecal matter was thoroughly mixed using a wooden rod for homogeneity then weighed and transferred into the experimental feeding troughs for the treatment process.

# Kitchen Waste Substrate Collection

Kitchen waste comprising of equal proportion (0.3kg each) of food remains (rice, ugali, meat,

sweet potatoes, Irish potatoes, beans, green grams and chapatti), fruits (bananas and oranges), and vegetable waste (cabbage, kales and tomatoes) were obtained from MUST student cafeteria. The fruits and vegetables were chopped into small sizes (1cm) to reduce the surface area to volume ratio to allow BSF larvae to work on them well. After this, the kitchen waste constituents were thoroughly mixed to achieve a unified substrate composition.

### Experimental Set-Up

A quantitative (laboratory) experimental study was applied the to determine mass balance process across the treatment process. Two treatments (3 replicates each) were set up for both kitchen and faecal waste in plastic troughs measuring ( $18 \times 9 \times 6$  cm). Moisture content was analysed prior to the treatment to ensure that

the substrates were within the optimal BSF working range (60-85%) using Eq.1 according to Meneguz et al. (2018). The fresh samples of (kitchen waste and faecal waste) were analysed for pH using a PHSJ-3F pH meter (MK900-CN, China). A 500g of each unified substrate (kitchen and faecal waste) was supplied in the feeding troughs in batches and treated using 3g of six-day -old larvae. The duration of the treatment experiment was ascertained by the time 50% of the larvae reach maturity. The substrate was characterized for protein, fat, carbohydrates and ash at the start and end of the experiment. The larvae were manually separated from the frass (residue) after maturity (turned into prepupa). The harvested eggs were collected after 2 days and the shells that were left behind after adult emergence were also collected, oven dried for protein analysis as by formulae shown in figure 1.

$$Moisture\ Content\ (\%) = \left(1 - \frac{Dry\ weight - Crucible\ weight}{Sample\ weight}\right) \times 100 \qquad \dots \qquad Eq.1$$

Larval survival rate (SR), larval development time, prepupal yield, waste reduction rates (WR), bioconversion rate (BR), and efficiency of digested feed (ECD) were used to determine the mass balance of the BSF treatment process.

Survival rate % =  $\frac{\text{Larvae.end}}{\text{larvae.beg}} \times 100\%$  ..... Eq.2

Where; Larvae. end number of larvae at the end, Larvae. beg-number of larvae at the beginning (Van Der Fels-Klerx et al., 2016).

Waste reduction rate was calculated using Eq. 3.4 (Mertenat et al., 2019). Waste Reduction  $\% = \left(\frac{Feed\ Concumed\ (g)}{Initial\ feed\ weight\ (g)}\right) \times 100$  .....Eq.3

The Bioconversion rate was calculated using Eq. 3.4 (Dortmans et al., 2015).

Bioconversion Rate % =  $\left(\frac{\text{Larval Yield } (g)}{\text{Total feed applied } (g)}\right) \times 100$  .....Eq.4

The ability of BSF larvae to digest faecal matter and kitchen waste will be determined through the Efficiency of digested feed (ECD) based on Diener et al. (2009)

B = (I - F) - M

ECD = B/(I - F) .....Eq.5

Where; B-total amount of feed used for growth, I-total amount of food offered during the experiment, F-total amount of residue (undigested food and excretory food), M-amount of food metabolized by larvae (Calculated by mass balance)

### Figure 1: Formulae for protein analysis

						Carbs	
	Age	рН	MC (%)	Protein (%)	Fat (%)	(µg/ml)	Ash (%)
FM	0	6.27±0.00	73.83±3.4	29.21±0.06	12.5±0.00	0.91±0.16	20.00±0.00
	22	8.81±0.00	53.28±2.64	9.61±0.10	2.97±0.21	0.15±0.02	8.48±0.09
KW	0	3.09±0.00	77.14±0.16	17.42±0.09	20.01±0.00	$1.22{\pm}2.82$	9.67±0.00
	22	6.24±0.16	54.34±0.70	8.72±0.00	4.42±0.33	0.66±0.06	1.44±0.00

 Table 1: Chemical composition of feed substrates

pH, moisture content (MC), crude protein, crude fats, ash and carbohydrates in kitchen waste substrate were measured on dry weight. fm-faecal matter, kw-kitchen waste, day 0-initial day, day 22-final day

### Chemical analysis

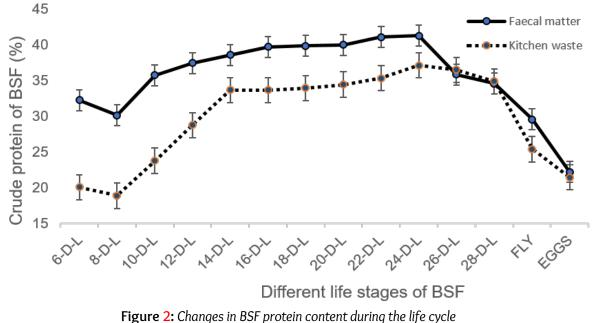
The feed substrate was analyzed for protein, fat, carbohydrates and ash content where protein content was determined by a micro Kjeldahl method using a standard conversion factor of 6.25 (Barragan *et al.* 2017) and ether content was determined using the Soxhlet method (Lalander *et al.* 2013). Ash content was gravimetrically determined after sample incineration by a muffle furnace (Model: JK-SX2-5-12N).

### **Results and discussion**

Both the substrates (faecal and kitchen waste) displayed proper growth conditions for the BSF larvae with the initial crude proteins of 29.21% and 17.43% which reduced to 9.61 and 8.72% on DM basis for faecal waste and kitchen waste respectively. Crude protein is an essential

macronutrient in BSF larval growth and development and it is necessary for supporting the accumulation of protein in BSF body cells. The initial fat content was 12.50% and 20.01% which reduced to 2.97 and 4.42% on a DM basis respectively. The substrates' ash content is an important parameter for measuring nutrient content reduction (Matheka *et al.*, 2021). See Table 1.

The ash is the inorganic and indigestible component of a substrate, and in the faecal matter, it arises from non-digestible nutrients like vitamins (Rose *et al.*, 2015). The ash recorded for this study was 20.00 and 9.67% which reduced to 8.48 and 1.44% on DM for faecal waste and kitchen waste respectively.



Changes in BSF nutritional content during the life cycle. The nutrient was calculated in dry weight, D-L = Day-old- Larvae

# The Dynamic fluctuations of the protein content of the BSF life cycle

The nutrient variation of the entire black soldier fly life cycle (egg-adult) reared on faecal and kitchen waste was recorded in Table 2. The crude protein content of BSF reared on faecal waste fluctuated non-uniformly from day 0 to day 22, with day 0 recording 32.23% and reducing to 30.11% on day 2. However, the protein increased from day 4 (35.73%) steadily to day 18 (41.26%) reaching its peak and then reducing to 34.55% in day 22. The same trend was exhibited from BSF reared on kitchen waste with an initial CP of 20.06% on day 0 which increased from day 2 (18.88%) steadily to day 18 (37.13%) reaching its peak and then reduced to 34.90% on day 22 as illustrated in figure 2.

BSF performed well on both feed substrates with the larval and prepupal protein content ranging from 32.23% to 41.26% and 20.06% to 37.13% on faecal and kitchen waste respectively.

# Mass Balance model of the treatment process

Mass balance indicates the flow of energy from the feeding substrates into larval biomass, the residue and metabolic processes (Supriyatna *et al.*, 2018). This helps the researcher to know the mass flow (what enters and leaves the treatment system). The experiment used 3.0 grams of larvae (844 larvae) on 500 grams of feed substrates (faecal and kitchen waste).

Faecal waste recorded a mass balance of 70.43g (14.09%) of larval biomass increase leaving behind 100.43g (20.09%) of residue. During the treatment process, the larvae converted 329.14g (65.83%) of the initial mass into metabolic processes whereas kitchen waste recorded a mass balance of 56.77g (11.35%) of larval biomass increase leaving behind 28.79g (5.75%) of residue and larvae converted 414.44g (82.9%) of the initial mass into metabolic processes as shown in Figure 3. The present study findings from faecal matter varied with Bank et al. (2014) values of 108g (wet weight) of prepupal yield, 260g of residue after treating 480kg (ww) of fresh human faeces. Findings on kitchen waste differed with Diener et al. (2011) results of 17.8kg (DW) of prepupal yield, 48kg (DW) of residue from the treatment of 151kg (DW) of municipal organic waste, and Suprivatna et al. (2018) values of 200mg/larva/day feeding rate using 1110.4mg DM of BSFL on cassava peels resulted in 30.8 mg biomass (2.77%)larval increase, leaving 1002.08mg (90.24%) of residue and larvae converted 77.52mg (6.98%) to metabolism in 20 days. The lower larval biomass reported by Supriyatna et al. (2018) could be ascribed to casava peels used which contained higher amount lignin-cellulose causing poor substrate of digestibility which could have affected the feeding of larvae leading to lower total larval biomass and a lot of residue.

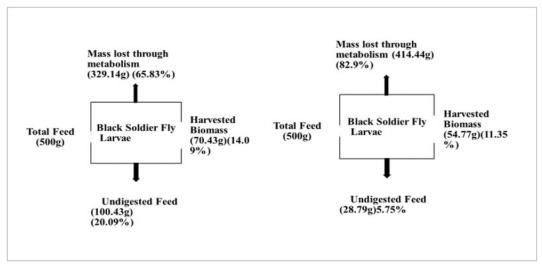


Figure 3: Mass balance across the treatment process, = Mean  $\pm$  standard deviation (n = 3)

Parameters	Faecal waste	Kitchen waste	
SR	99.53±0.002	98.50±1.74E-14	
Larval biomass	70.43±0.02	56.77±0.01	
Waste reduction	79.91±0.01	94.24±0.03	
Bioconversion rate	14.09±0.00	11.35±0.00	
Residue	100.43±0.04	28.79±0.17	
FCR	4.67±0.00	7.30±0.00	
Metabolism	329.14±0.06	414.44±0.16	
Digestibility (ECD)	17.63±0.01	12.05±0.00	
Time	22±0.00	22±0.00	

**Table 2:** Effects of Rearing substrates on BSF larvae survival rate, Waste Reduction, Bioconversion rate, feedconversion rate (FCR), digestibility (ECD), metabolic process and pre-pupal yield, Mean  $\pm$  standard deviation (n = 3)SR- survival rate, WR-waste reduction, BCR-bioconversion rate, FCR-feed conversion rate

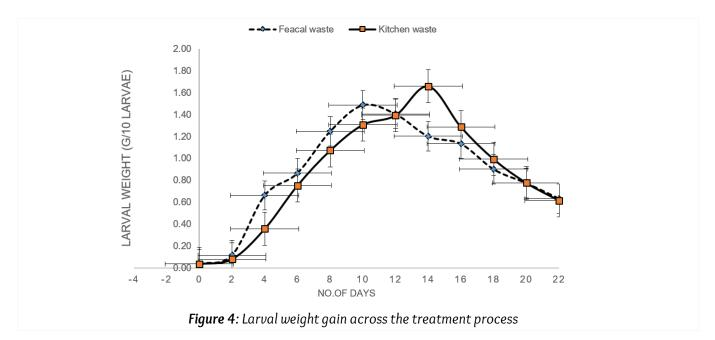
\*All parameters were measured on wet weight

### Parameters on Mass Balance Process

The survival rate, larval weight gain, waste reduction, bioconversion rates, feed conversion rates, digestibility, prepupal yield, developmental time and residue were observed as shown in Table 2

### Waste Reduction Rates

The waste reduction rate is an important parameter in the recycling of waste as it indicates the ability of larvae to upcycle organic waste. Waste reduction was higher on kitchen waste (94.24%) on faecal matter and (79.91%) on kitchen waste on wet basis. The present findings on faecal waste reduction rates differed with 83.3% from faecal (Matheka *et al.*, 2021), 73% from faecal sludge (Lalander *et al.*, 2013). The variability in feeding regimes either batch (Matheka *et al.*, 2021) or continuous (Gold *et al.*, 2020) and source of faeces could be the source of variations. Kitchen waste reduction rate varied with waste reduction rates of 65% for kitchen waste (Liu *et al.*, 2018), 85% for food waste (Chirere *et al.*, 2021), 53.7% for kitchen waste (Nana *et al.*, 2019).The influence of the number and amount of feed could be a source of variations



Bio-conversion Rates (BCR) and Feed Conversion Rates (FCR)

The larvae performance efficiency on substrate consumption is indicated by the bioconversion rates. The BCR values of 14.09% reported on faecal matter in the present study differed with 11% from human faeces, 2.3% of BCR on primary sludge, 0.2% on digested sludge recorded by (Lalander *et al., 2019). Bioconversion rate of 7.7-27.9%* from food waste (Salomone *et al., 2017;* Ermolaev *et al., 2019), 14.6%* from kitchen waste by Matheka *et al. (2021)* varied with to the BCR of the present study findings of 11.35% on kitchen waste on a wet basis. The effect of moisture content on substrates, feeding rates, nutrient quality and larval density could have caused differences in reported studies.

FCR shows the proportion of substrate consumed, assimilated and turned into biomass. A lower FCR value indicates a higher efficiency of conversion of substrate to biomass. The FCR was 4.67% on faecal matter which varied from 2-16% on human faeces recorded by Banks *et al.* (2014). The FCR in the present study indicated that the faecal substrate was effectively degraded and highly turned into larval biomass. Kitchen waste recorded an FCR of 7.30% which was in close range with 6.3% from kitchen waste (Matheka et al., 2021).

# Efficiency of Digested Feed (ECD)

The ability of larvae to digest the feeding substrates is termed digestibility. A higher digestibility indicates that the substrate is easier to digest and be converted into energy (Kinasih et *al.*, 2018). The present study (table 2) recorded a digestibility of 17.62% on faecal waste and kitchen waste reported 12.05% of ECD. These findings varied with 12-21% reported on cassava peels (Supriyatna *et al.*, 2018) and 5.69-10.85% on rice straw (Manurung *et al.*, 2016). From the findings, faecal waste was easier to digest because its nutrient had been broken down into smaller units by the human digestive tract enzymes. However, the lower digestibility obtained on kitchen waste could be attributed to the mass of undigested food that made it hard for larvae to break down the food particles thus most food was lost through transpiration.

# Survival Rate and Developmental Time

The survival rate was (99.53%) on faecal waste and 98.50% on kitchen waste which varied with 47% from kitchen waste (Nguyen et al., 2015), 82.9%-95% recorded by Bohm et al. (2022). The variation in the survival rate could be due to different food sources which induce adaptive chemical, physical and biological changes in the digestive tracts of BSFL (Sun et al., 2022). The development time on faecal and kitchen waste was 22 days which closely ranged with 19-24 days on restaurant and kitchen waste (Nguyen et al., 2015; Sprangers et al., 2017), 22 days on kitchen waste (Klammsteiner et al., 2021), 8-12 days from faecal waste reported by Banks et al. (2014). The variations among studies could be attributed to difference in the pupation rate for the comparable studies either 40% pupation rate or 50% pupation rate (Lalender et al.,2019).

# Larval Growth Rate and Prepupal Yield

The larval weight gain increased steadily on all feed substrates and reduced gradually after reaching optimum weight. The larval weight increased gradually from day 0 to day 4, then rapidly achieving the peak larval weight gain of 1.49g on the 10<sup>th</sup> day of the larval development on faecal waste. However, growth on kitchen waste was slower from day 0 to day 10 but it picked up achieving peak larval weight gain of 1.66g on the 14<sup>th</sup> day of the larval development. The larval weight began to reduce after reaching their optimum weights as shown in Figure 4.

A slow growth observed on kitchen waste from day 0 to day 8 could be attributed to the pH of 3.09 to 3.94 which was lower compared to optimal pH values (6-10) and hence could not support the enzymes necessary for the breakdown of food for larval development (Salam *et al.* 2022). Thus, larvae were less active and sibonje *et al.* 

sluggish and had to adjust the pH through alkalization. The polymeric structure made kitchen waste adhesive in the first 4 days that BSF larvae could not move freely. The prepupal yield was faecal waste (70.43g) and kitchen waste (56.77g) which differ from 127g and 146g obtained by Matheka *et al.* (2021) for faecal and kitchen waste respectively. The average larval weights from faecal waste were heavier due to the nutrients contained in faecal substrates such as proteins and carbohydrates.

# Conclusion

The flow of energy when treating faecal and kitchen waste indicated the suitability of the BSF technology in the treatment of organic waste since the larval biomass generated could be used as animal feed and the residue could be used as fertilizer. Faecal waste resulted in larval with the highest biomass with less mass being converted into metabolic processes. In contrast, larvae on kitchen waste converted a high amount of waste into metabolic processes but the prepupal yield was lower. Faecal waste performed best in relation to bioconversion rate, feed conversion rate, larval biomass production and digestibility. The knowledge acquired from this research will be important for developing rearing protocols to optimize the bioconversion of BSF insects in various applications.

# **Conflict of Interest**

The authors have declared that no competing interests exist.

# Funding

The authors thank the Meru University of Science and Technology (MUST) Sanitation Research Institute (SRI) for the continuous supply of BSF larvae used in this work.

# References

Ateng Supriyatna, Opik Taupik Kurahman, Tri Cahyanto, A. Y., & Kulsum, Y. (2018). The potency of black soldier larvae (Hermetia illucens L.) as a Source of protein for livestock feed. *Journal of Biology & Biology Education*, 10(105), 448–454. https://doi.org/10.15294/ biosaintifika.v10i2.14422

- Banks, Ian J., Gibson, W. T., & Cameron, M. M. (2014). Growth rates of black soldier fly larvae fed on fresh human faeces and their implication for improving sanitation. *Tropical Medicine and International Health*, 19(1), 14–22. https://doi.org/10.1111/tmi.12228
- Banks, Ian John. (2014). To assess the impact of black soldier fly (*Hermetia illucens*) larvae on faecal reduction in pit latrines. *Doctoral thesis*, *London School of Hygiene Tropical Medicine*. 1– 231. http:// research.enline.lehtm.ea.ub/1017781/

researchonline.lshtm.ac.uk/1917781/

- Barragan-Fonseca, K. B., Dicke, M., & Van Loon, J. J. A. (2017). Nutritional value of the black soldier fly (Hermetia illucens L.) and its suitability as animal feed - a review. *Journal of Insects as Food and Feed*, 3(2), 105–120. https:// doi.org/10.3920/jiff2016.0055
- Bohm, K., Hatley, G. A., Robinson, B. H., & Gutiérrez-Ginés, M. J. (2022). Black Soldier Flybased bioconversion of biosolids creates highvalue products with low heavy metal concentrations. *Resources, Conservation and Recycling, 180,* 106149-106155. https:// doi.org/10.1016/j.resconrec.2021.106149
- Capone, D., Berendes, D., Cumming, O., Knee, J., Nalá, R., Risk, B. B., Stauber, C., Zhu, K., & Brown, J. (2020). Analysis of faecal sludges reveals common enteric pathogens in urban Maputo, Mozambique. *Environmental Science and Technology Letters*, 7(12), 889–895. https:// doi.org/10.1021/acs.estlett.0c00610/ suppl\_file/ez0c00610\_si\_001.pdf
- Chirere, T. E. S., Khalil, S., & Lalander, C. (2021). Fertiliser effect on Swiss chard of black soldier fly larvae-frass compost made from food waste and faeces. *Journal of Insects as Food and Feed*, 7(4), 457–469. https://doi.org/10.3920/ jiff2020.0120
- Diener, Stefan, Studt Solano, N. M., Roa Gutiérrez, F., Zurbrügg, C., & Tockner, K. (2011).

Biological treatment of municipal organic waste using black soldier fly larvae. *Waste and Biomass Valorization*, 2(4), 357–363. https://doi.org/10.1007/s12649-011-9079-1

Diener, Stefan, Zurbrügg, C., & Tockner, K. (2009). Conversion of organic material by black soldier fly larvae: Establishing optimal feeding rates. *Waste Management and Research*, 27(6), 603– 610. https://

doi.org/10.1177/0734242x09103838

- Dortmans, B. (2015). Valorisation of organic waste – Effect of the feeding regime on process parameters in a continuous black soldier fly larvae composting system. *Master's Thesis; Swedish University of Agricultural Sciences Faculty*, 38. http://stud.epsilon.slu.se
- Ermolaev, E., Lalander, C., & Vinnerås, B. (2019). Greenhouse gas emissions from small-scale fly larvae composting with Hermetia illucens. *Waste Management*, 96, 65–74. https:// doi.org/10.1016/j.wasman.2019.07.011
- Gobbi, P., Martínez-Sánchez, A., & Rojo, S. (2013).
  The effects of larval diet on adult life-history traits of the black soldier fly, Hermetia illucens (Diptera: Stratiomyidae). European Journal of Entomology, 110(3), 461–468. https://doi.org/10.14411/eje.2013.061
- Gold, M., Cassar, C. M., Zurbrügg, C., Kreuzer, M., Boulos, S., Diener, S., & Mathys, A. (2020). Biowaste treatment with black soldier fly larvae: Increasing performance through the formulation of biowastes based on protein and carbohydrates. *Waste Management*, *102*, 319 –329. https://doi.org/10.1016/ j.wasman.2019.10.036
- Gold, M., Von Allmen, F., Zurbrügg, C., Zhang, J., & Mathys, A. (2020). Identification of bacteria in two food waste black soldier fly larvae rearing residues. *Frontiers in Microbiology*, *11*, 582867-582886. https://doi.org/10.3389/ fmicb.2020.582867
- Harada, H., Strande, L., & Fujii, S. (2016). Challenges and opportunities of faecal sludge management for global sanitation, In: towards future earth: challenges and progress of global

environmental studies. *Towards Future Earth: Challenges and Progress of Global Environmental Studies, May 2019, 81–100.* (isbn: 978-4-87603-500-7)

- Hopkins, I., Newman, L. P., Gill, H., Danaher, J.,
  Huynh, M. P., Shelby, K. S., & Coudron, T. A.
  (2021). The influence of food waste rearing substrates on black soldier fly larvae protein composition: A systematic review. *Insects* 12, 608-616 https://doi.org/10.3390/
  insects12070608
- Kinasih, I., Putra, R. E., Permana, A. D., Gusmara, F.
  F., Nurhadi, M. Y., & Anitasari, R. A. (2018).
  Growth performance of black soldier fly larvae (*Hermetia illucens*) fed on some plant based organic wastes. *HAYATI Journal of Biosciences*, 25(2), 79–79. https://doi.org/10.4308/ hjb.25.2.79
- Klammsteiner, T., Walter, A., Bogataj, T., Heussler,
  C. D., Stres, B., Steiner, F. M., Schlick-Steiner, B.
  C., & Insam, H. (2021). Impact of processed food (canteen and oil wastes) on the development of black soldier fly (*Hermetia illucens*) larvae and their gut microbiome functions. *Frontiers in Microbiology*, *12*, 1–16. https://doi.org/10.3389/fmicb.2021.619112
- Lalander, C, Diener, S., Zurbrügg, C., & Vinneras,
  B. (2019). Effects of feedstock on larval development and process efficiency in waste treatment with black soldier fly (*Hermetia illucens*). *Journal of Cleaner Production*, 208, 211 –219. https://doi.org/10.1016/j.jclepro.2018.10.017
- Lalander, Cecilia, Diener, S., Magri, M. E., Zurbrugg, C., Lindstrom, A., & Vinneras, B. (2013). Faecal sludge management with the larvae of the black soldier fly (*Hermetia illucens*) - From a hygiene aspect. *Science of the Total Environment*, 458–460, 312–318. https:// doi.org/10.1016/j.scitotenv.2013.04.033
- Liu, Z., Minor, M., Morel, P. C. H., & Najar-Rodriguez, A. J. (2018). Bioconversion of three organic wastes by black soldier fly (Diptera: Stratiomyidae) larvae. Environmental Entomology, 47(6), 1609–1617. https://

doi.org/10.1093/ee/nvy141

- Manurung, R., Supriatna, A., & Esyanthi, R. R. (2016). Bioconversion of rice straw waste by black soldier fly larvae (Hermetia illucens L .): Optimal feed rate for biomass production. *Journal of Entomology and Zoology Studies*, 4(4), 1036–1041. https://www.entomoljournal.com/archives/2016/vol4issue4/PartK/4-3-163-796.pdf
- Matheka, R. M., Raude, J. M., Murunga, S. I., Riungu, J. N., & Wandera, S. M. (2021). Effect of fecal matter co-digestion with kitchen waste on hermetia illucens' larval weight and protein content. *Journal of Water Sanitation and Hygiene for Development*, 11(5), 746–757. https://doi.org/10.2166/washdev.2021.077
- Meneguz, M., Schiavone, A., Gai, F., Dama, A., Lussiana, C., Renna, M., & Gasco, L. (2018).
  Effect of rearing substrate on growth performance, waste reduction efficiency and chemical composition of black soldier fly (Hermetia illucens) larvae. *Journal of the Science of Food and Agriculture*, 98(15), 5776– 5784. https://doi.org/10.1002/jsfa.9127
- Mertenat, A., Diener, S., & Zurbrügg, C. (2019).
  Black soldier fly biowaste treatment-Assessment of global warming potential black soldier fly biowaste treatment – Assessment of global warming potential. *Waste Management*, 84, 173–181. https://doi.org/10.1016/ j.wasman.2018.11.040
- Nguyen, T. T. X., Tomberlin, J. K., & Vanlaerhoven, S. (2015). Ability of black soldier fly (Diptera: Stratiomyidae) larvae to recycle food waste. *Environmental Entomology*, 44(2), 406–410. https://doi.org/10.1093/ee/nvv002
- Nyakeri, E. M., Ayieko, M. A., Amimo, F. A., Salum, H., & Ogola, H. J. O. (2019). An optimal feeding strategy for black soldier fly larvae biomass production and faecal sludge reduction. *Journal of Insects as Food and Feed*, 5(3), 201–213. https://doi.org/10.3920/jiff2018.0017
- Nana, P., Kimpara, J. M., Tiambo, C. K., Tiogue, C.T., Youmbi, J., Choundong, B., & Fonkou, T.(2019). Black soldier flies (*Hermetia illucens*)

Linnaeus) as recyclers of organic waste and possible livestock feed. *International Journal of Biological and Chemical Sciences*, 12(5), 2004– 2015. https://doi.org/10.4314/ijbcs.v12i5.

- Pérez-Pacheco, R., Hinojosa-Garro, D., Ruíz-Ortíz, F., Camacho-Chab, J. C., Ortega-Morales, B. O., Alonso-Hernández, N., Fonseca-Muñoz, A., Landero-Valenzuela, N., Loeza-Concha, H. J., Diego-Nava, F., Arroyo-Balán, F., & Granados-Echegoyen, C. A. (2022). Growth of the black soldier fly (*Hermetia illucens*) (Diptera: Stratiomyidae) on organic-waste residues and its application as supplementary diet for Nile Tilapia Oreochromis niloticus (Perciformes: Cichlidae). *Insects*, *13*(4), 326-334 https:// doi.org/10.3390/insects13040326
- Riungu, J. N. (2021). Off-site enhanced biogas production with concomitant pathogen removal from faecal matter.CRC press. https:// doi.org/10.1201/9781003174196
- Rose, C., Parker, A., Jefferson, B., & Cartmell, E. (2015). The characterization of faeces and urine: A Review of the literature to inform advanced treatment technology. *Critical Reviews in Environmental Science and Technology*, 45(17), 1827-1879. https:// doi.org/10.1080/10643389.2014.1000761
- Salam, M., Shahzadi, A., Zheng, H., Alam, F., Nabi,
  G., Dezhi, S., Ullah, W., Ammara, S., Ali, N., &
  Bilal, M. (2022). Effect of different
  environmental conditions on the growth and
  development of black soldier fly larvae and its
  utilization in solid waste management and
  pollution mitigation. *Environmental Technology and Innovation*, 28, 102649-102659.
  https://doi.org/10.1016/j.eti.2022.102649
- Seleman, A., Mbwette, T. S., Gabrielsson, S., & Kimwaga, R. (2019). Reviewing the potential and constraints of modified technology options for faecal sludge management in Dar es Salaam, Tanzania. *Tanzanian Journal of Engineering and Technology*, 38(2), 245-259.
- Siddiqui, S. A., Ristow, B., Rahayu, T., Putra, N. S., Widya Yuwono, N., Nisa', K., Mategeko, B., Smetana, S., Saki, M., Nawaz, A., & Nagdalian,

A. (2022). Black soldier fly larvae (BSFL) and their affinity for organic waste processing. *Waste Management*, 140, 1–13. https://doi.org/10.1016/j.wasman.2021.12.044

- Sprangers, T., Ottoboni, M., Klootwijk, C., Ovyn, A., Deboosere, S., Meulenaer, B. De, Michiels, J., Eeckhout, M., Clercq, P. De, & Smet, S. De. (2017). Nutritional composition of black soldier fly. *Journal of the Science of Food and Agriculture*, 97, 2594–2600.
- St-Hilaire, S., Cranfill, K., McGuire, M. A., Mosley, E.
  E., Tomberlin, J. K., Newton, L., Sealey, W.,
  Sheppard, C., & Irving, S. (2007). Fish offal recycling by the black soldier fly produces a foodstuff high in omega-3 fatty acids. *Journal of the World Aquaculture Society*, 38(2), 309–313. https://doi.org/10.1111/j.1749-7345.2007.00101.x
- Sun, Q. X., Li, X. C., Tan, X. H., Dong, Y. W., You, C.
  H., Yuan, H. L., Lu, Y. Y., Huang, Y. H., & Zhou,
  M. (2022). Digestive physiological characteristics of black soldier fly larvae reared on five organic wastes. *Journal of Insects as Food and Feed*, 8(5), 451–467. https://doi.org/10.3920/jiff2021.0059
- Yang, S., & Liu, Z. (2014). Pilot-scale biodegradation of swine manure via Chrysomya megacephala (Fabricius) for biodiesel production. Applied Energy, 113, 385–391. https://doi.org/10.1016/ j.apenergy.2013.07.056